## LONZA GROUP AG ISIN: CH0013841017 WKN: 1384101

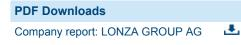
# Overview

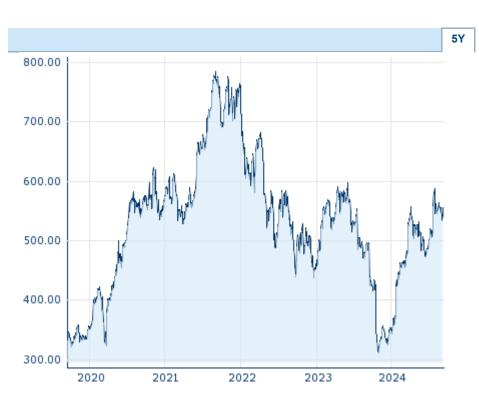
<b>2024/09/13</b> 17:31:14			
Price 554.80 CHF			
Difference	0	2.25% (12.20)	

General attributes				
ISIN	CH0013841017			
Symbol	LONN			
Exchange	SIX Swiss Exchange			
Currency	CHF			
Sector	Chemical / Pharmaceutical / Health			
Security type	Stock			
Market cap (m)	40,547 EUR			
Benchmark	SWISS MARKET INDEX			

Market data	
Bid (Bid size)	554.60 CHF (97)
Ask (Ask size)	554.80 CHF (1,001)
Open	544.20 CHF
High	556.60 CHF
Low	544.20 CHF
Close (prev. day)	542.60 CHF
VWAP	553.14131 CHF
Volume (pcs)	118,239
Trading volume	65,402,875.40
Number of trades	3,617
Last size	1

Futures and Options	
Related Futures	
Related Options	





Information about previous performance does not guarantee future performance. **Source:** FactSet

### **Recent research**

30

on sector on mar	ket		
Date		Headline	Download
2024/09/11	85. 148 87 198	Global Equity Ratings	<u>بە</u>
2024/09/05	8. 12 81 19	Global Equity Ratings	
2024/08/12	85. 148 87 158	Global Equity Ratings	<u>بە</u>
2024/07/24	8. L2 81 19	Global Equity Ratings	
2024/07/12	80. 88 87 198	Global Equity Ratings	±



# Details

**2024/09/13** 17:31:14

Price

554.80 CHF

Difference

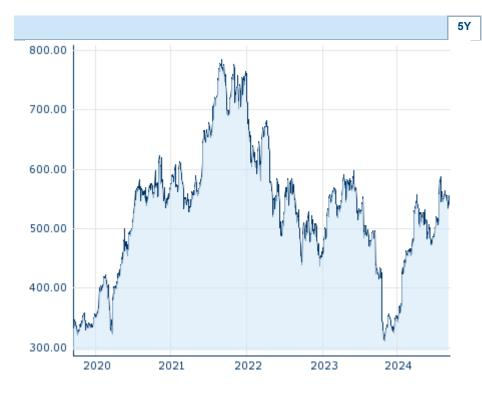
2.25% (12.20)

General attributes				
ISIN	CH0013841017			
Symbol	LONN			
Exchange	SIX Swiss Exchange			
Currency	CHF			
Sector	Chemical / Pharmaceutical / Health			
Security type	Stock			
Market cap (m)	40,547 EUR			
Benchmark	SWISS MARKET INDEX			

0

Market data	
Bid (Bid size)	554.60 CHF (97)
Ask (Ask size)	554.80 CHF (1,001)
Open	544.20 CHF
High	556.60 CHF
Low	544.20 CHF
Close (prev. day)	542.60 CHF
VWAP	553.14131 CHF
Volume (pcs)	118,239
Trading volume	65,402,875.40
Number of trades	3,617
Last size	1

Performance and Risk						
	6m 1Y 3Y					
Perf (%)	+17.74%	+14.23%	-27.17%			
Perf (abs.)	+83.60	+69.10	-207.00			
Beta	-	-	-			
Volatility	27.23	38.14	33.77			



Information about previous performance does not guarantee future performance. **Source:** FactSet

Price data	
Ø price 5 days   Ø volume 5 days (pcs.)	546.60 CHF (115,936)
Ø price 30 days   Ø volume 30 days (pcs.)	550.54 CHF (144,761)
Ø price 100 days   Ø volume 100 days (pcs.)	522.20 CHF (169,884)
Ø price 250 days   Ø volume 250 days (pcs.)	455.45 CHF (231,447)
YTD High   date	589.40 CHF (2024/07/29)
YTD Low   date	339.00 CHF (2024/01/08)
52 Weeks High   date	589.40 CHF (2024/07/29)
52 Weeks Low   date	308.60 CHF (2023/10/26)

## All listings for LONZA GROUP AG

U U					
Exchange 🖨	Date	Time	Price	Trading volume (mio.)	Number of trades
Singapore Exchange	2011/10/ 21	09:51	74.0753 SGD	0.00	1
SIX Swiss Exchange	2024/09/ 13	17:31	554.80 CHF	65.40	3,617
London Stock Exchange	2024/09/ 10	12:51	557.50 CHF	2.34	1
Hamburg	2019/06/ 28	08:01	291.30 EUR	0.00	2
Frankfurt	2019/06/	15:56	293.90 EUR	0.02	4



	28				
FINRA other OTC Issues	2024/09/ 13	21:53	668.25 USD	0.02	6
Duesseldorf	2019/06/ 28	08:11	291.20 EUR	0.00	2
Berlin	2019/06/ 28	18:45	296.90 EUR	0.00	14



# Company profile

#### **Company Logo**



### **Contact Details**

- -

LONZA GROUP AG

Muenchensteinerstrasse 38 - 4002 Basel Telefon: +41-61-316-81-11 Fax: +41-61-316-91-11

E-mail: media@lonza.com

### **PDF Downloads**

Company report: LONZA GROUP AG

#### **Company Profile**

+

Lonza Group AG is engaged in the supply of pharmaceutical, healthcare, and life science products. It operates through the following segments: Biologics, Small Molecules, Cell and Gene, Capsule and Health Ingredients, and Corporate. The Biologics segment serves as contract development and manufacturing partner for biopharmaceuticals, catering customers for all clinical and commercial manufacturing needs throughout the product lifecycle. The Small Molecules segment offers small molecule drug substances and intermediates related services. The Cell and Gene segment includes the Cell and Gene Technologies and Bioscience businesses. The Capsule and Health Ingredients segment provides innovative capsules, dosage form solutions, and health ingredients for pharmaceutical and nutraceutical companies. The Corporate segment refers to finance and accounting, legal, communication, information technology, and human resources functions. The company was founded on October 27, 1897 and is headquartered in Basel, Switzerland.

Members of Management Board		Board of directo	Board of directors		
Wolfgang Wienand	Chairman of Managing Board	Angelica Kohlmann	Member of the administrative board		
Christian Seufert	Member of Executive Committee	Marion Helmes	Member of the administrative board		
Daniel Palmacci	Member of Executive Committee	Olivier Verscheure	Member of the administrative board		
Gordon Bates	Member of Executive Committee	Roger Nitsch	Member of the administrative board		
Jean-Christophe Hyvert	Member of Executive Committee	Barbara Richmond	Member of the administrative board		
Maria Soler Nunez	Member of Executive Committee	Christoph Mäder	Member of the administrative board		
Philippe Deecke	Member of Executive Committee	Jürgen B. Steinemann	Member of the administrative board		
		R. Jean-Marc	Chairman of the		

Sidney Huët



administrative boar