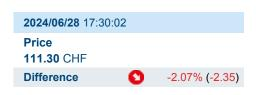
STRAUMANN HOLDING AG

ISIN: CH1175448666 WKN: 117544866

Overview

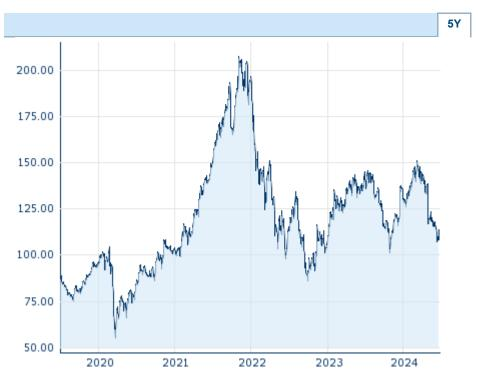


General attributes		
ISIN	CH1175448666	
Symbol	STMN	
Exchange	SIX Swiss Exchange	
Currency	CHF	
Sector	Chemical / Pharmaceutical / Health	
Security type	Stock	
Market cap (m)	18,435 EUR	
Benchmark	SWISS MARKET INDEX	

Market data	
Bid (Bid size)	111.25 CHF (1,971)
Ask (Ask size)	111.30 CHF (8,660)
Open	113.10 CHF
High	113.50 CHF
Low	110.80 CHF
Close (prev. day)	113.65 CHF
VWAP	111.506748 CHF
Volume (pcs)	402,579
Trading volume	44,890,275.18
Number of trades	3,705
Last size	580

Futures and Options	
Related Futures	15
Related Options	-

PDF Downloads	
Company report: STRAUMANN	
HOI DING AG	



Information about previous performance does not guarantee future performance. **Source:** FactSet

Recent research

on sector on mark	et		
Date		Headline	Download
2024/06/21	80 70 80 100	Global Equity Ratings	
2024/06/14	80 J.Z 27 J.S	Global Equity Ratings	
2024/05/29	80 70 80 100	Global Equity Ratings	
2024/04/26	80 J.Z 27 J.S	Global Equity Ratings	
2024/04/03	80 70 80 100	Global Equity Ratings	



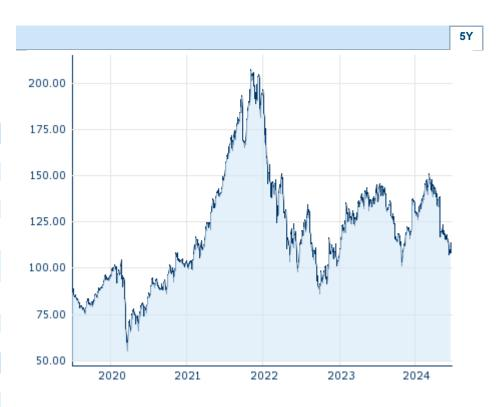
Details

2024/06/28 17:30:02	
Price	
111.30 CHF	
Difference 🕚	-2.07% (-2.35)

General attributes		
ISIN	CH1175448666	
Symbol	STMN	
Exchange	SIX Swiss Exchange	
Currency	CHF	
Sector	Chemical / Pharmaceutical / Health	
Security type	Stock	
Market cap (m)	18,435 EUR	
Benchmark	SWISS MARKET INDEX	

Market data	
Bid (Bid size)	111.25 CHF (1,971)
Ask (Ask size)	111.30 CHF (8,660)
Open	113.10 CHF
High	113.50 CHF
Low	110.80 CHF
Close (prev. day)	113.65 CHF
VWAP	111.506748 CHF
Volume (pcs)	402,579
Trading volume	44,890,275.18
Number of trades	3,705
Last size	580

Performance and Risk			
	6m	1Y	3Y
Perf (%)	-17.92%	-21.76%	-24.70%
Perf (abs.)	-24.30	-30.95	-36.50
Beta	1.16	1.44	1.64
Volatility	31.43	32.38	38.09



Information about previous performance does not guarantee future performance. $\textbf{Source:} \ \textbf{FactSet}$

Price data	
Ø price 5 days Ø volume 5 days (pcs.)	111.02 CHF (443,730)
Ø price 30 days Ø volume 30 days (pcs.)	114.33 CHF (379,577)
Ø price 100 days Ø volume 100 days (pcs.)	131.01 CHF (292,838)
Ø price 250 days Ø volume 250 days (pcs.)	128.95 CHF (252,549)
YTD High date	151.50 CHF (2024/03/08)
YTD Low date	105.30 CHF (2024/06/17)
52 Weeks High date	151.50 CHF (2024/03/08)
52 Weeks Low date	97.00 CHF (2023/10/26)
52 Weeks Low date	97.00 CHF (2023/10/26)

All listings for STRAUMANN HOLDING AG					
Exchange 🕏	Date	Time	Price	Trading volume (mio.)	Number of trades
SIX Swiss Exchange	2024/ 06/28	17:30	111.30 CHF	44.89	3,705
London Stock Exchange European Trade Reporting	2024/ 06/25	14:09	108.75 CHF	1.19	2
Frankfurt	2019/ 06/28	10:55	77.80 EUR	0.00	2
FINRA other OTC Issues	2024/ 06/28	21:58	123.925 USD	0.08	20



Duesseldorf 2019/ 08:11 76.50 EUR 0.00 2 06/28



Company profile

Company Logo

straumanngroup

Contact Details

STRAUMANN HOLDING AG

- -

Peter Merian-Weg 12 - 4002 Basel

Telefon: +41-61-965-11-11

Fax: +41-61-965-11-01

E-mail: info@straumann.com

PDF Downloads

Company report: STRAUMANN HOLDING AG

Company Profile

Ł

Straumann Holding AG engages in the provision of implant, restorative, and regenerative dentistry solutions to dental professionals and laboratories. It operates through the following segments: Sales Western Europe, Sales Central Eastern Europe, Middle East and Africa (CEEMEA), Sales North America (NAM), Sales Asia Pacific (APAC), Sales Latin America (LATAM), and Operations. The Sales Western Europe segment comprises Groupšs distribution businesses in Scandinavia, the UK, France, the Benelux countries, Iberia and Italy; implant-borne prosthetics business of Createch, as well as Anthogyr manufacturing plants, a French company that develops and manufactures dental implant systems and CADCAM solutions. The Sales CEEMEA segment comprises the Group's distribution businesses mainly in Germany, Switzerland, Austria, Hungary, the Czech Republic, Russia, Turkey, Croatia, Jordan and South Africa, as well as the business with European, African and Middle Eastern distributors. The Sales NAM segment comprises ClearCorrectss clearaligner business and its associated development and production activities. The Sales APAC segment comprises Groupšs distribution businesses in the Asia pacific region, as well as the business with Asian distributors. The Sales LATAM segment comprises distribution and Instradent businesses in Middle and South America, and Latin America. The Operations segment manufactures plants, implants, and biomaterials. The company was founded by Reinhard Straumann in 1954 and is headquartered in Basel, Switzerland.

Members of Management Board			
Guillaume Daniellot	Chairman of Managing Board		
Andreas Meier	Member of Executive Committee		
Christian Ullrich	Member of Executive Committee		
Alastair Robertson	Member of Executive Committee		
Aurelio Sahagun	Member of Executive Committee		
Holger Haderer	Member of Executive Committee		
Jason Forbes	Member of Executive Committee		
Marcel Kellerhals	Member of Executive Committee		
Matthias Schupp	Member of Executive Committee		
Patrick Loh	Member of Executive Committee		
Sébastien Roche	Member of Executive Committee		

Member of Executive

Member of Executive

Committee

Committee

Wolfgang

Becker

Yang Xu

Board of directors	
H. C. Straumann	Member of the administrative board
Olivier Filliol	Member of the administrative board
Marco Gadola	Member of the administrative board
Regula Wallimann	Member of the administrative board
Stefan Mario Meister	Member of the administrative board
Xiaoqun Clever-Steg	Member of the administrative board
Petra Rumpf	Chairman of the administrative boar

